

GRAMMAR EXPLORER

Grammar for the Real World

NGL.Cengage.com/GrammarExplorer



Bringing the world to the classroom and the classroom to life

NGL.Cengage.com/ELT

Grammar Explorer

Grammar Explorer is a three-level program that prepares students for academic success through captivating National Geographic content and assignments that mirror the requirements of academic life. Going beyond clear grammar charts and instruction, *Grammar Explorer* challenges students to think critically while using grammar in their listening, speaking, reading, and writing.









National Geographic images introduce the unit theme—real world topics that students want to read, write, and talk about.

Units of *Grammar Explorer* are organized into **manageable lessons**, which ensure students master the grammar.


"Connect the Grammar to Writing" develops writing skills and prepares students for academic paragraph and essay writing.

READ & NOTICE THE GRAMMAR. A Read the e-mail. Where is the writer, and what is he	doing? Discuss with a partner.	W		activities in your life. What are you doing right ght now? Write your notes in the chart. Use the
00			My Life in _	
Hi everyone.	<u></u>		Right Now	Not Right Now
I'm writing to you from London. Right now I'm sittin are studying, but I don't have any homework yet. Mo chatting. It's not quiet at all.				
I'm not spending all my time in the library. I'm also p choir. I already know a lot of people. I like it here a le				
Please write to me soon!	AND IN THE R. P. LEWIS CO.			
David	TT TT TT TT TT	L		
				ember. Describe where you are and what you art in exercise 2 and the e-mail in exercise 1A
		he	ilp you.	
		(() () () () () () () () () (WRITING FOCUS Using and to Jo	in Two Verbs
GRAMMAR FOCUS			And is a conjunction. It joins two similar p joins two nouns or two verbs. Using and to	arts of speech. For example, it
In the e-mail in exercise A, the writer uses the present progressive to describe activities that			that are in progress at the same time help	
are happening at the present time.			smoothly and sound more natural.	
l'm willing to you from London.			Two sentences: People are walking aroun One sentence with and: People are walki	
Right now I'm sitting in the university library.			Remember: Do not repeat the subject an doing two actions.	d the verb be when the subject is
B Read the e-mail in exercise A again. Underline the partner and compare answers.	present progressive. Then work with a		Most people are walking around and	
			I'm also playing tennis and singing in	the school choir.
C Complete the chart with information from the e-ma doing right now? What activities is he doing, but no				
David's Life in Lo	-			ine the present progressive. Circle and
Right New	Not Right New		en use the checklist to assess your wa	ar.
writing				
-				
		Ľ		
			I did not repeat the subject and the in progress at the same time. [7.1]	verb be in sentences with two activities
			I used and to join two similar activi	ties in progress at the same time. [WRITING FO

Using a systematic approach, students **explore**, **learn**, **practice**, and **apply** their new language.

EXPLORE

captivating National Geographic articles that introduce the target grammar.



LEARN

grammar through clear charts and controlled practice of the grammar forms.

	Yes/No O	luestions			Short .	Answe	ers		
Ве	Subject	Verb + -ing	Affirm	native		Neg			
Am	1	-		you	are.		you're		
Are	you			1	am.		ľm		
ls	he she it	working?	Yes,	he she it	is.	No,	he's she's if's	not.	
	we			you			you're we're		
Are	you they			we they	are.		they're		
						A: B: 1	No, it isn't Are they c No, they c	limbing	12
4.	Remembe	r: Do not use co	ontractio	ns in aff	irmative		No, they'r A: Is she o	e not.	a her e-mail?
	Remembe short answ		ontractio	ns in afl	irmative	1		e not. hecking e is.	g her e-mail?
_	short answ					×	A: Is she c B: Yes, she B: Yes, <u>she</u>	e not. hecking e is.	g her e-mail?
	short answ Read eas	vers.	hen cho	cose th		et an	A: Is she c B: Yes, she B: Yes, <u>she</u>	e not. hecking e is.	g her e-mai? b. Yes, they are.
4	rhort answ Read eau 1. Is Step	ers. ch question. T	hen cho	pose th 1ph?	e corre	ect an	A: Is she c B: Yes, she B: Yes, <u>she</u> swer.	e not. hecking e is.	-
4	Read eas 1. Is Step 2. Is Dr. 1	vers. Ch question. T phen taking a p	hen cho bhotogra out of t	pose th 1ph?	e corre	et an a. Ye a. Ye	A: Is she c B: Yes, she B: Yes, <u>she</u> Swer. s, he is.	e not. hecking a is.	b. Yes, they are.
4	Read eas 1. Is Step 2. Is Dr. 1 3. Are th	ers. ch question. T phen taking a p Hose climbing	hen cho bhotogra out of t	pose th 1ph?	e corre	a. Ye a. Ne	A: Is she c B: Yes, she B: Yes, <u>she</u> swer. s, he is. s, she is.	e nol. hecking sis. <u>ris</u> .	b. Yes, they are. b. Yes, she does.
4	Read eau 1. Is Step 2. Is Dr. 1 3. Are th 4. Are th	ers. ch question. T phen taking a p Hose climbing ey sitting in a i	hen che ohotogra out of t tent?	oose th iph? he cave	e corre	a. Ye a. Ye a. Ye a. Ye	A: Is she c B: Yes, she B: Yes, <u>she</u> B: Yes, <u>she</u> swer. s, he is. s, she is. o, they do	e nol. hecking is. <u>is</u> .	b. Yes, they are. b. Yes, she does. b. No, they aren't
4	Read eas 1. Is Step 2. Is Dr. 1 3. Are th 4. Are th 5. Is Step	ers. Ch question. T phen taking a p Hose climbing ey sitting in a t ey working?	hen cho ohotogra out of t tent? t jacket?	pose th uph? he cave	e corre	et an a. Ye a. Ye a. Ne a. Ne a. Ne	A: Is she c B: Yes, she B: Yes, <u>she</u> B: Yes, <u>she</u> swer. s, he is. s, she is. s, they do s, they're	e not. hecking ⊧is. ≥s.	 b. Yes, they are. b. Yes, she does. b. No, they aren't b. Yes, they are.
4	Read eas 1. Is Step 2. Is Dr. : 3. Are th 4. Are th 5. Is Step 6. Is the	ers. ch question. T phen taking a p Hose climbing ey sitting in a 1 ey working? phen wearing :	hen cho ohotogra out of t tent? t jacket? king que	oose th iph? he cave stions?	e corre	ect an a. Ye a. Ye a. No a. Ye a. No a. Ye	A: Is she c B: Yes, she B: Yes, <u>she</u> Swer. s, he is. s, she is. s, she is. s, they do s, they're s, he isn't	e not. hecking ⊧is. ≥s.	 b. Yes, they are. b. Yes, she does. b. No, they aren't b. Yes, they are. b. No, he doesn't
4	Read ear 1. Is Step 2. Is Dr. 1 3. Are th 4. Are th 5. Is Step 6. Is the 7. Is Step	ers. ch question. T phen taking a p Hose climbing ey sitting in a l ey working? phen wearing a interviewer asl	hen che ohotogra out of t tent? t jacket? king que g the qu	oose th ph? he cave stions? estions?	e corre	ect an a. Ye a. No a. Ye a. No a. Ye a. No a. Ye	A: Is she c B: Yes, she B: Yes, <u>she</u> Swer. s, he is. s, they do s, they do s, they're o, he isn't s, she is.	e not. hecking ⊧is. ≥s.	 b. Yes, they are. b. Yes, she does. b. No, they aren't b. Yes, they are. b. No, he doesn't b. Yes, they are.
4	Read eas 1. Is Step 2. Is Dr. 1 3. Are th 4. Are th 5. Is Step 6. Is the 7. Is Step 8. Are yo	ch question. T phen taking a p Hose climbing ey sitting in a t ey working? phen wearing z interviewer asl phen answerin	hen cho ohotogra out of t tent? i jacket? king que g the qu ue photo	oose th ph? he cave stions? estions graph?	e corre	ect an a. Ye a. Ye a. No a. Ye a. No a. Ye a. Ye	A: Is she of B: Yes, she B: Yes, <u>she</u> swer. s, he is. s, they do s, they're o, he isn't s, she is. s, she is. s, he's.	e not. hecking is. is. is.	 b. Yes, they are. b. Yes, she does. b. No, they aren't b. Yes, they are. b. No, he doesn't b. Yes, they are. b. Yes, they are. b. Yes, he is.

PRACTICE

224 PE

the grammar using all four skills through communicative activities.

	3. A: Who		(stand) in the hallway?
	B: Alice and Tina.		
	4. A: Who		(sit) behind?
	B: He's sitting behind		
	5. A: Who B: Efren and Henri are		(write) on the board?
	 A: Who B: She's living with her 		(live) with?
	 A: Who B: We're waiting for Pr 		(wait) for?
	8. A: Who		6 114 1 5
	 A: wno B: Professor Lang is. 		(teach) the class?
11			stions with Who. Use the words in
	parentheses. Use short or	-	
	1. (Who / you / sit next to)		
	2. (Who / sit / in front of y	ou)	
	3. (Who / wear / jeans tod	ay)	
	4. (Who / I / look at)		
	Student A: Who are you sitt	ing next to? Studen	B: Martin. OR I'm sitting next to Martin.
PI	RACTICE		
Q 12	LISTEN and choose the a	orrect answer for each	question.
CD3 08	1. a. Yes, they are.	b. In the ocean.	CStudying sharks.
	2. a. Yes, he is.	b. Stephen is.	c. On the mountain.
	3. a. No, they aren't.	b. In Thailand.	c. They're trying.
	4. a. Yes, he is.	b. Michael.	c. Yes, he does.
	5. a. Yes, I am.	b. With my brother.	c. I don't like scary movies.
	6. a. Yes, I am.	b. English.	c. In London.
	7. a. No, she isn't.	b. In Taipei.	c. With her parents.
	8. a. No, she's reading.	b. Yes, they are.	c. Because she's tired.
PRESENT	PROGRESSIVE		

APPLY

new language, critical thinking skills, and content to discuss and communicate ideas.

	louns	1	/erbs			
helmet rope(s) safety belt	sun wind wind furbine	blow climb hang hold on	look at look down shine turn wear			
What ar	e you doing?			_		
is the tu	rbine turning?					
5 APPLY.						
	oartner. Write que oox or your own is		er classmates. U	se the pres	ent progre	essive. Use
	oox or your own i			se the pres	ent progre	essive. Use
verbs in the I	oox or your own i	deas.				
verbs in the I	e sit st	deas.	e write		text	look
verbs in the i	e sit st	deas. tudy taka	e write		text	look
do liv	e sit st	deas. tudy taka	e write		text	look
werbs in the i	e sit st	deas. tudy taka	e write		text	look
werbs in the i	e sit st	deas. tudy taka	e write		text	look
verbs in the i do liv Who? Who? Whot? Where?	e sit st	deas. tudy taka	e write		text	look
werbs in the i do liv Who ? Who ? Who ? Who ? Who ? Who ? Who ? Where ? Why ? Are ?	e sit st	deas. tudy take	s write		text	look
werbs in the i do liv Who ? Who ? Who ? Are ? B Ask other close	cox or your own in e sit st Who's sitt	deas. tudy take ting next to estions from e	s write		text	look
werbs in the i do liv Who? Who? What? Where? Where? Where? Mhy? Are? Ask other classifier Ask other classifier	e sit st Who's sitt sssmates your qu ho's sitting next to	deas. tudy take ting next to estions from e	s write		text	look
Who ? Who ? Who ? What ? What ? What ? B Ask other cla Student A: W	e sit st Who's sitt sssmates your qu ho's sitting next to	deas. tudy take ting next to estions from e	s write		text	look
Who ? Who ? Who ? Whot ? What ? What ? B Ask other cla Student A: W	e sit st Who's sitt sssmates your qu ho's sitting next to	deas. tudy take ting next to estions from e	s write		text	

Student Materials



Student Book

Also available in:

- split editions
- eBooks



Audio CD

Students can listen to:

- all Explore readings
- all listening activities
- all pronunciation activities



eBook

The eBook gives learners fully integrated online, downloadable, and mobile access to the Student Book. It includes:

- interactive exercises
- embedded audio
- searchable content
- zoom in, highlighting, and notetaking tools

MyELT

Online Workbook

The Online Workbook has both teacher-led and self-study options and includes:

- extensive additional practice of grammar in each lesson
- review exercises, including a "Unit Challenge" game
- interactive, automatically-graded activities



Specially priced packages!

Student Text + Online Workbook for only \$7.50 more

Student Text + eBook for only \$7.50 more

Student Text + Online Workbook + eBook for only \$10 more

National Geographic explorers are a select group of scientists, innovators, conservationists, and big thinkers. Meet these fascinating people in *Grammar Explorer*.



Derek Joubert Filmmaker/ Conservationist



Beverly Joubert Filmmaker/ Conservationist

Derek makes films about animals in Africa. Beverly is also a photographer. They help to protect big cats and other endangered animals in Africa.



<mark>Mark Moffett</mark> Entomologist/ Photojournalist

Mark is an adventurer and a well-known expert on insects.



Stephen Alvarez Photographer

Stephen goes to fascinating places such as Madagascar on his photo expeditions.



Andrew Evans Digital Nomad

Andrew travels all over the world and shares his adventures online.

Instructor Materials



Teacher's Guide

In addition to presenting a general guide for teaching a unit, the Teacher's Guide provides:

- detailed teaching notes and background information for each unit
- suggestions for online activities to engage students with lesson themes
- extension activities and alternative writing exercises
- tips for flipped classrooms
- answer keys and audio scripts



Teacher's eResource

The Teacher's eResource can be used as a reference and a classroom presentation tool. With the Teacher's eRecource, instructors can:

- project the Student Book pages and reveal answers
- challenge students to provide new example sentences in customizable grammar charts
- · play embedded audio in the classroom
- reference the complete Teacher's Guide in an electronic version





Assessment CD-ROM with ExamView®


Assessment CD-ROM with ExamView[®] is an easy-to-use test generating program that:

- provides pre-made test questions for every unit
- allows teachers to customize their tests or create quizzes in as little as three minutes



Karin Muller Author/ Filmmaker/ Photographer

Karin traveled 4000 miles along the Inca road and made a documentary about her journey.



Ed Stafford Adventurer

Ed hiked from the beginning to the end of the Amazon River.



<mark>Brian Skerry</mark> Photojournalist

Brian specializes in underwater photography and helps raise awareness about our oceans.



Mattias Klum Explorer/Photographer

Mattias is an awardwinning photographer and gives lectures all over the world.



<mark>Alison Wright</mark> Photojournalist

Alison climbed Mount Kilimanjaro in Africa four years after surviving a terrible accident.

Everyone is talking about *Grammar Explorer*!

I like the overall layout and progression of the lesson. I think the integration of simple grammar explanations and charts is very effective.

— Gabriela Cambiasso City Colleges of Chicago, Harold Washington

⁶⁶The different readings that introduce and practice each grammar point are interesting and motivating.⁹⁹

— Frank Quebbemann Miami Dade College

Students love hearing about the places their classmates come from and about other parts of the world in general.

— Mary Corredor Austin Community College


I like the connections between grammar, writing, speaking, and listening. Integration of language skills is critical.

— Dorothy Avondstondt Miami Dade College


In this book, grammar is not a dry subject but an integral part of the language that students are trying to learn. The activities encourage students to utilize various skills (listening, reading, writing, and speaking) helping them acquire grammar in a natural way and in meaningful context. Most importantly, this book provides teachers with tools to create and maintain a vibrant classroom environment.")

— Anna E. Eddy University of Michigan, Flint


Table of Contents



Split Edition 1A includes Units 1–7 Split Edition 1B includes Units 8–14



Split Edition 2A includes Units 1–8 Split Edition 2B includes Units 9–16



Split Edition 3A includes Units 1–8 Split Edition 3B includes Units 9–15

UNIT 1 People The Verb Be

UNIT 2 Celebrations The Verb Be: Questions

UNIT 3 Work Simple Present: Part 1

UNIT 4 Lifestyles Simple Present: Part 2

UNIT 1 **Customs and Traditions** The Present

UNIT 2 Survival The Past

UNIT 3 **Health and Fitness** Nouns

UNIT 4 **Going Places** Pronouns, Prepositions, and Articles

UNIT 1 Family Present and Past: Simple and Progressive

UNIT 2 Passions Present and Past: Perfect and Perfect Progressive

UNIT 3 A Look Into the Future The Future

UNIT 4 Exploration Negative Yes/No Questions; Statement and Tag Questions UNIT 5 **Food and Hospitality** Count and Non-Count Nouns

UNIT 6 **Homes and Communities** There Is/There Are

UNIT 7 **Extremes** Present Progressive

UNIT 8 Travel The Past: Part 1

UNIT 5 **A Changing World**

UNIT 6 **Appearances and Behavior** Adjectives and Adverbs

UNIT 7 **Tomorrow and Beyond** The Future

Consumer Society Comparatives and Superlatives

UNIT 5 **Stages of Life** Nouns, Articles, and Subject-Verb Agreement

UNIT 6 Wellness Gerunds and Infinitives

UNIT 7 **Globe Trotting** Modals: Part 1

UNIT 8 **Our Mysterious World** Modals: Part 2

UNIT 9 **Achievements** The Past: Part 2

UNIT 10 Human and Animal Encounters Adjectives and Adverbs

UNIT 11 **Challenges and Abilities** Modals: Part 1

UNIT 12 Amazing Places Comparative and Superlative Adjectives

UNIT 9 **The Natural World** Conjunctions and Adverb Clauses

UNIT 10 Work and Play Gerunds and Infinitives

UNIT 11 People and Places Relative Clauses

UNIT 12 Art and Music Modals: Part 1

UNIT 9 **The Natural World** The Passive

UNIT 10 Beauty and Appearance Causative Verb Patterns and Phrasal Verbs

UNIT 11 The Power of Images **Relative Clauses**

UNIT 12 The Rise of the City Adverb Clauses

LINIT 13 **Customs and Traditions** Modals: Part 2

UNIT 14 Education and Learning The Future

UNIT 13 Sports Modals: Part 2

UNIT 14 Innovations Verbs

UNIT 15 Windows on the Past Passive Voice and Participle Adjectives

UNIT 16 Exploration Noun Clauses and Reported Speech

UNIT 13 Choices Conditionals


UNIT 14 Food Noun Clauses and Reported Speech

UNIT 15 Learning Combining Ideas

The Present Perfect

UNIT 8


GRAMMAR EXPLORER




LEVEL 1

LEVEL 2

Student Book	978-11113-50192
Split Edition A	978-11113-50970
Split Edition B	978-11113-50987
Online Workbook	978-13053-91666
eBook	978-12858-42530
Audio CD	978-11113-50185
Student Text/Audio CD Package	978-13055-11644
Student Text/Online Workbook Package	978-13055-11651
Text/eBook Package	978-13055-89469
Text/eBook/Online Workbook Package	978-13055-89490
Teacher's eResource	978-13053-91710
Teacher's Guide	978-11113-50918
Assessment CD-ROM with ExamView®	978-11113-50956



Student Book	978-11113-51106
Split Edition A	978-11113-51335
Split Edition B	978-11113-51359
Online Workbook	978-13053-91673
eBook	978-12858-42547
Audio CD	978-11113-51168
Student Text/Audio CD Package	978-13055-11668
Student Text/Online Workbook Package	978-13055-11675
Text/eBook Package	978-13055-89476
Text/eBook/Online Workbook Package	978-13055-89506
Teacher's eResource	978-13053-91703
Teacher's Guide	978-11113-51120
Assessment CD-ROM with ExamView®	978-11113-51205



Student Book	978
Split Edition A	978
Split Edition B	978
Online Workbook	978
eBook	978
Audio CD	978
Student Text/Audio CD Package	978
Student Text/Online Workbook Package	978
Text/eBook Package	978
Text/eBook/Online Workbook Package	978
Teacher's eResource	978
Teacher's Guide	978
Assessment CD-ROM with ExamView [®]	978

978-11113-51113
978-11113-51342
978-11113-51366
978-13053-91680
978-12858-42561
978-11113-51175
978-13055-11682
978-13055-11699
978-13055-89483
978-13055-89513
978-13053-91697
978-11113-51137
978-11113-51212



